GTC Wealth Accumulator



28 February 2019

consult • partner • manage

Risk profile of the fund

High risk

Investment mandate and objective

This equity based portfolio incorporates core & satellite equity investment managers within a multi $manager\ solution\ that\ aims\ to\ outperform\ the\ FTSE/JSE\ Shareholders\ Weighted\ Index\ (SWIX).$ This combination of investment managers integrates risk management strategies to provide consistent returns with reduced volatility during all market conditions.

Investment features: Protected equity exposure Full equity exposure Local exposure only

Manager allocations based on risk adjusted investment strategy

Fund facts:

Multi manager: GTC

Investment managers: Coronation, Prudential, GTC,

36One, Prescient and Sanlam.

GTC Management Company Management company:

FTSE/JSE Shareholder Weighted Target return:

7 year cumulative performance history (%)



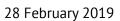
Performance (%)

	7 Years*	5 Years*	3 Years*	1 Year	6 Months	3 Months
GTC Wealth Accumulator	9.39	5.24	5.74	-3.73	-3.85	9.10
FTSE/JSE SWIX	8.97	5.02	4.52	-7.18	-4.75	7.35

^{*}Annualised

The stated performance is after fees have been deducted

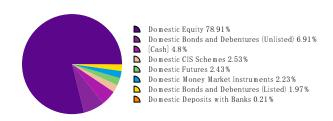
GTC Wealth Accumulator



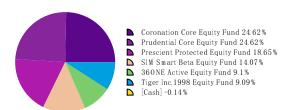


consult • partner • manage

Asset class exposure



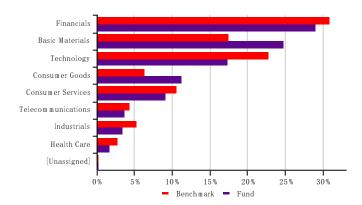
Investment manager weighting



Risk statistics (%): 7 years rolling

Tracking error	2.39
Annualized standard deviation	9.94

Equity sector breakdown



Top 10 equity holdings (% of fund)

Naspers Limited Class N	13.20
Standard Bank Group Limited	4.39
Anglo American plc	4.36
BHP Group Plc	4.19
Compagnie Financiere Richemont SA Depositary	3.97
Sasol Limited	3.55
British American Tobacco p.l.c.	2.65
Old Mutual Ltd.	2.47
MTN Group Limited	2.16
FirstRand Limited	1.94
Total	42.88