# **GTC Prosperity Wealth (GTC Market Plus)**



31 March 2019

consult • partner • manage

Risk profile of the fund

High risk

#### Investment mandate and objective

This portfolio has been designed for capital growth through direct market exposure. The portfolio has international exposure which offers diversification and a local currency hedge.

Fund facts:

Multi manager: GTC

Investment managers: Coronation, Prudential, SEI,

Taquanta, 36One, Aluwani Capital, GTC and Sanlam.

Target return: Composite Benchmark (50%

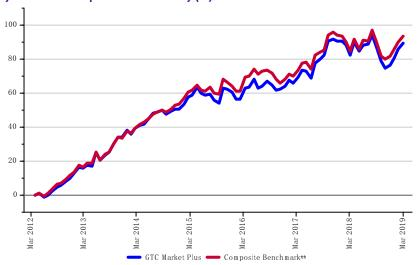
FTSE/JSE SWIX, 5% Cash, 15% Bonds, 5% Property and 25%

Offshore)

Investment features: Regulation 28 compliant

Maximum equity exposure Local and international exposure

#### 7 year cumulative performance history (%)



#### Performance (%)

|                       | 7 Years* | 5 Years* | 3 Years* | 1 Year |
|-----------------------|----------|----------|----------|--------|
| GTC Market Plus       | 9.58     | 6.05     | 5.09     | 3.72   |
| Composite Benchmark** | 9.90     | 6.43     | 4.45     | 4.67   |
| FTSE/JSE SWIX         | 9.15     | 4.60     | 2.19     | -1.07  |
| ALBI                  | 6.43     | 6.73     | 8.48     | 1.92   |
| Cash (STEFI)          | 4.96     | 5.44     | 5.87     | 5.75   |
| MSCI                  | 15.82    | 10.39    | 6.93     | 24.75  |

<sup>\*</sup>Annualised

The stated performance is after fees have been deducted

50% FTSE/JSE Shareholder Weighted Index, 5% Cash and 15% Bonds, 5% Property, 25% Offshore

<sup>\*\*</sup>Composite Benchmark:

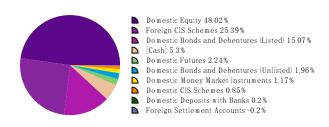
## **GTC Prosperity Wealth (GTC Market Plus)**



31 March 2019

consult • partner • manage

#### Asset class exposure



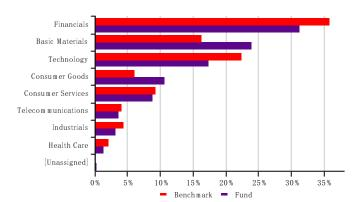
#### Investment manager weighting



#### Risk statistics (%): 7 years rolling

| Tracking error                | 2.01 |
|-------------------------------|------|
| Annualized standard deviation | 7.76 |

#### **Equity sector breakdown**



### Top 10 equity holdings (% of fund)

| Naspers Limited Class N                      | 8.06  |
|--|-------|
| Anglo American plc                           | 2.50  |
| Standard Bank Group Limited                  | 2.44  |
| Sasol Limited                                | 2.13  |
| BHP Group Plc                                | 2.12  |
| Compagnie Financiere Richemont SA Depositary | 1.99  |
| British American Tobacco p.l.c.              | 1.87  |
| Old Mutual Ltd.                              | 1.46  |
| MTN Group Limited                            | 1.41  |
| Growthpoint Properties Limited               | 1.14  |
| Total  | 25.12 |