GTC Capital Plus (GTC THREE)

30 November 2018

Investment mandate and objective

The GTC Three fund comprises both local and international asset classes, with a medium to high exposure to equities. The fund is Regulation 28 compliant and aims to outperform inflation plus 3% over rolling 5 year periods. The fund consists of GTC specialist unit trust funds through segregated mandates with niche investment managers.

| Investment feature |
|--------------------|
|--------------------|

Regulation 28 compliant
Flexible asset allocation
Local and international exposure

5 year cumulative performance history (%)



Performance (%)

| | 5 Years* | 3 Years* | 1 Year | 6 Months | 3 Months |
|--------------------------------|----------|----------|--------|----------|----------|
| GTC Three | 5.50 | 3.57 | -3.69 | -2.30 | -6.26 |
| Target-CPI+3% (1 month lag) | 8.41 | 8.49 | 8.35 | 3.88 | 1.62 |

*Annualised

The stated performance is after fees have been deducted

Up until Dec 08 CPIX figures were used, from Jan 09 CPI figures are used



Risk profile of the fund

Moderate risk


Fund facts:

| Multi manager: | GTC |
|----------------------|---|
| Investment managers: | Coronation, Prudential, SEI, Aylett, Prescient, Taquanta, 36One, Aluwani Capital, Tiger Inc.1998 and Sanlam. |
| Management company: | GTC Management Company |
| Target return: | CPI + 3% over 5 year rolling periods |

GTC Capital Plus (GTC THREE)

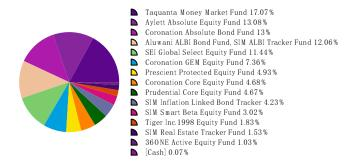
30 November 2018

Asset class exposure





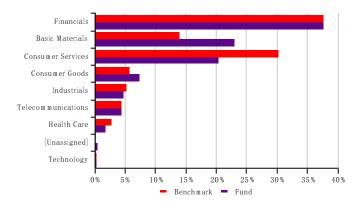
Investment manager weighting



Equity sector breakdown

Risk statistics (%): 5 years rolling

| Tracking error | 1.93 |
|-------------------------------|------|
| Annualized standard deviation | 5.23 |



Top 10 equity holdings (% of fund)

| Naspers Limited Class N | 2.79 |
|--|-------|
| BHP Group Plc | 1.63 |
| Standard Bank Group Limited | 1.62 |
| Sasol Limited | 1.37 |
| Anglo American plc | 1.32 |
| MTN Group Limited | 1.03 |
| Nedbank Group Limited | 0.96 |
| Compagnie Financiere Richemont SA Depositary | 0.95 |
| Reinet Investments S.C.A. | 0.92 |
| Absa Group Limited | 0.75 |
| Total | 13.34 |