# GTC Prosperity Wealth Fund of Funds Minimum Disclosure Document



## 31 August 2017

### Investment mandate and objective

The objective of the fund is to deliver market related performances over a rolling 5 year period. The fund is multi-managed to add diversification of investment strategies and sources of returns. The fund is allowed to invest across all local asset classes. The fund has specific manager allocations for capital growth through value investment managers. The managers' use stock selection and fair value to determine fund exposure. The managers prefer concentrated stock exposures, to maximize investment returns.

Risk profile of the fund High risk

Investment features:

Regulation 28 compliant High Capital growth Equity market correlation

Local and international exposure

Performance (%)

1 0110111141100 (70)						
	Since inception*	5 Years*	3 Years*	1 Years	6 Months	
GTC Prosperity Wealth FoF Class A'	8.26	8.26	5.27	8.31	8.68	
GTC Prosperity Wealth FoF Class B'	8.05	8.05	5.03	7.72	8.39	
Composite Benchmark*	9.39	9.39	5.76	5.47	7.40	

<sup>\*</sup>Composite Benchmark (50% FTSE/JSE Shareholder Weighted Index, 5% Property, 5% Cash, 15% Bonds and 25% Offshore Equity)
\*Annualised

Other points to note with regards to performance reported above:

- Performance before June 2012 based on actual manager return in constructed blend. Performance from 1 June 2012 reports NAV to NAV.
- Lump sum investment performances quoted.
- Performance is calculated for the portfolio; individual investor performance may differ as a result of initial fees, the actual investment date, the date of reinvestment and dividend withholding tax.
- Offshore assets were added to the Fund with effect from 1 September 2015.

## Performance history (%)

	Highest monthly return per annum (%)		Lowest monthly returns per annum (%)	
Year*	Portfolio: Class B	Composite Benchmark	Portfolio: Class B	Composite Benchmark
2017*	5.21	4.25	-2.27	-2.24
2016	4.13	4.02	-2.84	-2.25
2015	5.71	5.41	-2.28	-3.20
2014	2.86	3.47	-2.26	-2.74

<sup>\*2017</sup> return reflects the highest and lowest monthly return achieved from January to the current month

## Fund facts:

Multi manager:

Fund classification: SA - Multi Asset - Flexible Fund Investment managers: Coronation, Prudential, SEI,

Taquanta, 36One,

Aluwani Capital, GTC and Sanlam.

Benchmark: **CPI + 5%** Auditors: KPMG Inc

GTC Management Company Management company:

Inception date: June 2012 Société Générale Trustee: Fund size: R926 172 913

Composite Benchmark (50% Target return:

FTSE/JSE Shareholder Weighted Index), 5% Property, 5% Cash and 15% Bonds and 25% Offshore

28 February & 31 August

Income distribution: Third day of the following month

Feb 2017: Value distributed: Aug 2016:

1.3544 1.6857 Class B: R 1.4243

Valuation: Priced a day in arrears

# Total investment charges

as at 31 March 2017

Income declarations:

NAV & dealing prices:

Total Expense Ratio (TER)	1.97%
Weighted TER portion of underlying	1.93%
Perfomance Fees	0.04%
Transaction Costs (TC)	0.25%
Total Investment Charges (TIC)	2.22%

TER: Expenses relating to the administration of the Financial Product. A higher TER ratio does not necessarily imply a poor return, nor does a low TER imply a good return. The current TER may not necessarily be an accurate indication of future TERs. TC: Costs relating to the buying and selling of the assets underlying the Financial Product.

TIC: Transaction costs are a necessary cost in administering the Financial Product returns. It should be considered in isolation as returns may be impacted by many other factors over time including market returns, the type of Financial Product, the investment decisions of the investment manager and the TER.

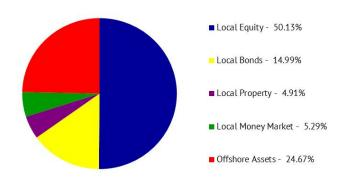
<sup>\*</sup>Composite Benchmark (50% FTSE/JSE Shareholder Weighted Index, 5% Property, 5% Cash, 15% Bonds and 25% Offshore

# GTC Prosperity Wealth Fund of Funds Minimum Disclosure Document

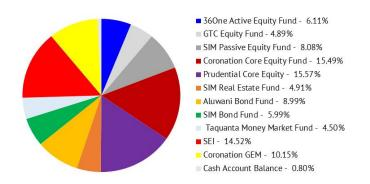
consult • partner • manage

31 August 2017

## Asset class exposure



# Investment manager weighting

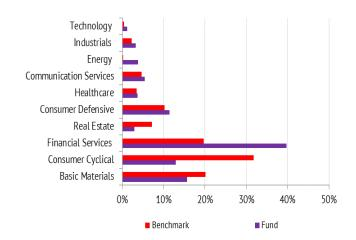


# Top 10 equity holdings (%)\*

Naspers Ltd	14.52
British American Tobacco PLC	4.71
Standard Bank Group Ltd	4.40
Compagnie Fin Richemont	4.06
MTN Group Ltd	3.96
BHP Billiton PLC	3.89
Sasol Ltd	3.75
Old Mutual Plc	2.86
Firstrand Ltd	2.80
Anglo American PLC	2.70
Total	47.65

<sup>\*</sup>updated quarterly

### Equity sector breakdown\*



\*updated quarterly

### Risk statistics (%): 5 years

Tracking Error	2.91
Portfolio Volatility	7.26

# GTC Prosperity Wealth Fund of Funds Minimum Disclosure Document



31 August 2017

#### Contact Us

Managers: GTC

GTC @Grant Thornton, The Wanderers Office Park, 52 Corlett Drive, Illovo

Telephone: (010) 597 6800

E-mail: info@gtc.co.za, web: www.gtc.co.za

Administrators: Global Independent Administrators

1st Floor, Suite 7, Building B, Hurlingham Office Park, 59 Woodlands Avenue,

Hurlingham Manor, Sandton

Tel: (010) 594 2124

Trustees: Société Générale

160 Jan Smuts Avenue, 2nd floor, Rosebank, Johannesburg, 2096

Tel: (011) 448 8800

### Disclaimer

This is a minimum disclosure document. Collective Investment Schemes are generally medium to long term investments. The value of participatory interests may go down as well as up. The manager does not provide any guarantee either with respect to the capital or the return of a portfolio. Past performance is not necessarily an indication of future performance. CIS's are traded at ruling prices and can engage in borrowing and scrip lending. Different classes of units apply to these portfolios and are subject to different fees and charges. A schedule of fees and charges and maximum commissions is available on request from the manager. The manager has a right to close portfolios to new investors in order to manage them more efficiently in accordance with their mandates. Forward pricing is used. The manager may borrow up to 10% of the market value of the portfolio to bridge insufficient liquidity. Actual investment performance will differ based on the initial fees applicable, the actual investment date and the date of reinvestment of income. Dealing prices are calculated on a net asset value and auditor's fees, bank charges and trustee fees are levied against the portfolios. Performance is calculated for the portfolio, as well as that the individual investor performance may differ as a result of initial fees, the actual investment date, the date of reinvestment and dividend withholding tax. Recurring investment and/or lump sum investment performances are quoted. Income distributions are in the calculations. Performance numbers and graphs are sourced from "Company". NAV to NAV figures have been used. The investment performance is for illustrative purposes only. The investment performance is calculated after taking the actual initial fees and all ongoing fees into account. The reinvestment of income is calculated on the actual amount distributed per participatory interest by using the ex-dividend date NAV price of the applicable class of the portfolio, irrespective of the actual reinvestment date. Risk profile of the fund ranges from low risk to high risk with a low risk potentially associated with lower rewards and a high risk with potentially higher rewards. Foreign securities may be included in the portfolio from time to time and as such may result in the following: potential constraints on liquidity and the repatriation of funds; macroeconomic risks; political risks; foreign exchange risks; tax risks; settlement risks and potential limitations on the availability of market information. One can also obtain additional information on GTC products on the website and all price related queries or information is readily available on request. Fund of funds are portfolios that invests in portfolios of collective investment schemes that levy their own charges, which could result in a higher fee structure for the fund of funds. The daily cut off time is 14:00 for trades and the valuation point is 17:00. Prices are published on Finswitch by 10:00 daily. GTC Management Company (RF) (Pty) Ltd is registered as a Collective Investment Scheme Manager in terms of Section 5 of the Collective Investment Schemes Control Act and is a member of ASISA.

MDD Issue date: 16th working day of every month