# GTC Equity Fund Minimum Disclosure Document



31 July 2016

### Investment mandate and objective

This portfolio invests in the top 60 companies listed on the South African Stock Exchange and top 40 derivative contracts in its aim to outperform the ALSI Top 40 index.

Risk Profile of the Fund High Risk

Investment features: Full equity exposure

# Performance since inception (%)

	3 months	6 months	Analysis Period*
GTC Equity	-3.65	3.30	-3.63
ALSI Top 40 Index	-1.43	4.69	0.82

<sup>\*</sup>Annualised

### Performance history (%)

	Highest monthly return per annum (%)		Lowest monthly return per annum (%)	
Year	Portfolio	ALSI Top 40 Index	Portfolio	ALSI Top 40 Index
2016*	5.13	6.31	-4.65	-3.15
2015*	8.84	7.49	-4.05	-3.98

<sup>2015</sup> return reflects the highest and lowest return achieved from August to December.

## Top 10 equity holdings (%)

SABMiller	19.27
Naspers	12.95
Firstrand Limited	7.58
Compagnie Financiere Richemont AG	5.72
BHP Billiton	5.15
British American Tobacco PLC	3.82
MTN Group	3.38
Capitec Bank Hldgs Ltd	3.36
Sasol	2.96
Steinhoff International Holdings N.V.	2.93
	67.13

Fund facts:

Multi manager: GTC

Fund classification: SA General Equity Investment managers: GTC - Michael Bolus Benchmark: ALSI Top 40 index

Auditors: KPMG Inc

Management company: GTC Management Company
Administrators: Global Independent Administrators

Inception date: 25 July 2015 Trustee: Societe General Fund size: R94 999 289 Target return: ALSI Top 40 index 28 February & 31 August Income declarations: Income distribution: Third day of the following month Value distributed: September March 2016: 0.000 0.000

NAV & dealing prices: Class A: 0.8719

Valuation: Priced a day in arrears

# **Total Investment Charges**

as at 31 March 2016

Class A:

Total Expense Ratio (TER)	1.15%
Weighted TER portion of underlying	1.15%
Performance Fees	0.00%
Transaction Costs (TC)	0.00%
Total Investment Charges (TIC)	1.15%

TER: expenses relating to the administration of the Financial Product. A higher TER ratio does not necessarily imply a poor return, nor does a low TER imply a good return. The current TER may not be necessarily an accurate indication of future TERs. TC: Costs relating to the buying and selling of the assets underlying the Financial Product.

TIC:Transaction costs are a necessary cost in administering the Financial Product returns. It shoud be considered in isolation as returns may be impacted by many other factors over time including market returns, the type of Financial Product, the investment decisions of the investment manager and the TER.

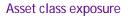
<sup>\*</sup>Stated perfomance is after fees have been deducted

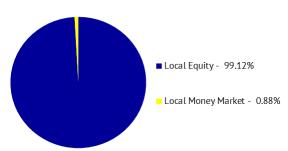
<sup>\*2016</sup> return reflects the highest and lowest return achieved from January to the current month.

# GTC Equity Fund Minimum Disclosure Document

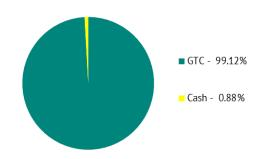


31 July 2016





## **Investment Manager Weighting**



# GTC Equity Fund Minimum Disclosure Document



31 July 2016

#### Contact Us

Managers: GTC

GTC @Grant Thornton, The Wanderers Office Park, 52 Corlett Drive, Illovo

Telephone: (010) 597 6800

E-mail: info@gtc.co.za, web: www.gtc.co.za

Administrators: Global Independent Administrators

1st Floor, Suite 7, Building B, Hurlingham Office Park, 59 Woodlands Avenue,

Hurlingham Manor, Sandton

Tel: 010 594 2124

Trustees: Société Générale

160 Jan Smuts Avenue, 2nd floor, Rosebank, Johannesburg, 2096

Tel: 011 448 8800

### Disclaimer

This is a minimum disclosure document. Collective Investment Schemes are generally medium to long term investments. The value of participatory interests may go down as well as up. The manager does not provide any guarantee either with respect to the capital or the return of a portfolio. Past performance is not necessarily an indication of future performance. CIS's are traded at ruling prices and can engage in borrowing and scrip lending. Different classes of units apply to these portfolios and are subject to different fees and charges. A schedule of fees and charges and maximum commissions is available on request from the manager. The manager has a right to close portfolios to new investors in order to manage them more efficiently in accordance with their mandates. Commission and incentives may be paid and if so, will be included in overall costs. Forward pricing is used. The manager may borrow up to 10% of the market value of the portfolio to bridge insufficient liquidity. Income is re-invested on the re-investment date. Actual investment performance will differ based on the initial fees applicable, the actual investment date and the date of reinvestment of income. Dealing prices are calculated on a net asset value and auditor's fees, bank charges and trustee fees are levied against the portfolios. Performance is calculated for the portfolio, as well as that the individual investor performance may differ as a result of initial fees, the actual investment date, the date of reinvestment and dividend withholding tax. Recurring investments or lump sum investment performance. Income distributions are included in the performance calculations prior to deduction of applicable taxes. Performance numbers and graphs are sourced from GTC. NAV to NAV figures have been used. The investment performance is for illustrative purposes only. The investment performance is calculated after taking the actual initial fees and all ongoing fees into account. The reinvestment of income is calculated on the actual amount distributed per participatory interest by using the ex-dividend date NAV price of the applicable class of the portfolio, irrespective of the actual reinvestment date. Risk profile of the fund ranges from low risk to high risk with a low risk potentially associated with lower rewards and a high risk with potentially higher rewards. Foreign securities may be included in the portfolio from time to time and as such may result in the following: potential constraints on liquidity and the repatriation of funds; macroeconomic risks; political risks; foreign exchange risks; tax risks; settlement risks and potential limitations on the availability of market information. The daily cut off time is 14:00 for trades and the valuation point is 17:00. Prices are published on Finswitch by 10:00 daily. One can also obtain additional information on GTC products on the website and all price related gueries or information is readily available on request. GTC Management Company (RF) (Pty) Ltd is registered as a Collective Investment Scheme Manager in terms of Section 5 of the Collective Investment Schemes Control Act and is a member of ASISA.

MDD Issue date: 16th working day of every month