

Secured Series – Option 1

31 January 2015

Please note that this document is meant for information purposes only and is not a **Fund Fact Sheet**

Risk Profile of the Fund Low Risk

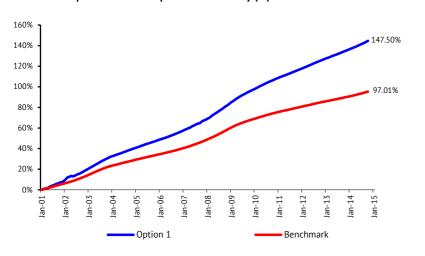
Investment mandate and objective

This portfolio is intended for those investors requiring a high after tax return, with extremely low risk, a high level of short-term liquidity and who do not wish to contractually commit their investment for any length of time. The return will be influenced by changes in short-term interest rates. The portfolio is benchmarked to achieve a net after tax return similar to 80% of the gross return of the average of money market unit trust.

Investment features: After tax returns

Low risk profile

Since Inception: Cumulative performance history (%)



Fund facts

Manager: PSG Absolute Investments (Pty) Ltd

Launch Date: January '01

Domestic Fixed Income - Money Market Sector:

Fund Size: 11 356 426

Benchmark: 80% of Money Market

as provided by PSG

Target Return: Returns in excess of 80% of Money

Market returns as provided by PSG

Performance history (%)

| | 12-Month | 2-Year | 3-Year' | 4 Year¹ | 5 Year* |
|---|----------|--------|---------|---------|---------|
| Fund | 4.54 | 4.26 | 4.31 | 4.33 | 4.54 |
| 80% of Money Market Fund returns ¹ | 3.21 | 2.90 | 2.87 | 2.90 | 3.09 |

^{*}annualised

Disclaimer: GTC Management Company is a member of ASISA. Collective Investment Schemes in Securities are generally medium to long term investments. The value of participatory interests may go down as well as up. Past performance is not necessarily an indication of future performance. CIS are traded at ruling prices and can engage in borrowing and scrip lending. Different classes of units apply to these portfolios and are subject to different fees and charges. A schedule of fees and charges and maximum commissions is available on request from the Company. Commission and if so, would be included in the overall costs. Forward pricing is used. The manager may borrow up to 10% of the market value of the portfolio to bridge insufficient liquidity. Performance numbers calculated on a NAV to NAV basis and do not take initial fees into account. Income is re-invested on the re-investment date. Actual investment performance will differ based on the initial fees applicable, the actual investment date and the date of reinvestment of income. Dealing prices are calculated on a net asset value and auditor's fees, bank charges and trustee fees are levied against the portfolios. An Authorised Financial Services Provider. FSP731

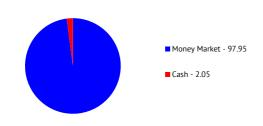
¹as provided by PSG



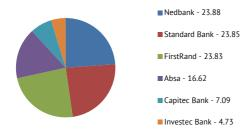
Secured Series – Option 1

31 January 2015

Asset class exposure (%)



Issuer Exposure (%)



Portfolio Comment

The sharp decline in the price of oil provided some respite to the SARB. At the November MPC meeting, rates were left unchanged and consumers afforded some Christmas cheer as inflation decreased to 5.8% from the prior quarter reading of 6.4%. It was not all festive though as the Rand fell to a 6 year low to a rampant US Dollar, closing the year at R11.57 to the dollar. South Africa's economy remains fragile with electricity constraints, deficits on the current and national accounts and commodity prices under pressure. Ratings agencies S&P and Fitch maintained South Africa's credit rating early in December. S&P re-affirmed South Africa's BBB negative rating while Fitch kept its rating at BBB but with a negative outlook.

Disclaimer: GTC Management Company is a member of ASISA. Collective Investment Schemes in Securities are generally medium to long term investments. The value of participatory interests may go down as well as up. Past performance is not necessarily an indication of future performance. CIS are traded at ruling prices and can engage in borrowing and scrip lending. Different classes of units apply to these portfolios and are subject to different fees and charges. A schedule of fees and charges and maximum commissions is available on request from the Company. Commission and incentives may be paid and if so, would be included in the overall costs. Forward pricing is used. The manager may borrow up to 10% of the market value of the portfolio to bridge insufficient liquidity. Performance numbers calculated on a NAV to NAV basis and do not take initial fees into account. Income is re-invested on the re-investment date. Actual investment performance will differ based on the initial fees applicable, the actual investment date and the date of reinvestment of income. Dealing prices are calculated on a net asset value and auditor's fees, bank charges and trustee fees are levied against the portfolios. An Authorised Financial Services Provider, FSP731