Global Conservative Absolute Growth Fund



30 June 2015

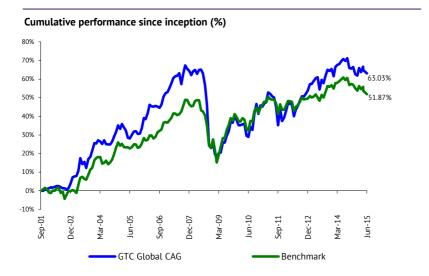
Please note that this document is meant for information purposes only and is not a fund fact sheet

Investment mandate and objective

The USD based international conservative balanced fund comprises diversified asset classes and investment strategies, with a low to medium exposure to equities and absolute return managers. The fund aims to outperform US CPI plus 3 % over rolling 3 year periods. The fund is priced in USD.

Investment features:

USD based international exposure Multiple asset class exposure Diversified investment strategy



Risk Profile of the Fund Moderate Risk

Fund Facts Manager:	Coronation International
Inception date:	September '01
Benchmark:	Composite Benchmark consists of 35% MSCI World Index [\$], 45% Citigroup World Government Bond Index [\$], 20% US T-Bills[\$]
Target return:	US CPI + 3 % over 3 year rolling periods.
* All performances shown are	one month in arrears

Performance since inception (%)

	3 Months	6 Months	1 Year	2 Year*	3 Year*	4 Year*	5 Year*	Since Inception
GCAGs Fund (\$)	-0.42	0.26	-4.53	2.77	4.31	1.97	4.81	3.64
Benchmark**	-1.77	-2.07	-5.60	1.19	1.54	0.49	2.80	2.87
US CPI+3%	1.51	1.48	3.04	4.08	4.19	4.33	4.76	5.12

*Annualised

**Composite Benchmark came into use on 1 Oct 09 and consists of 35% MSCI World Index[\$], 45% Citigroup World Government Bond Index[\$], 20% US T-Bills[\$], prior to 1 Oct 09 the benchmark used was US T-Bills x2 The composite benchmark has been adjusted for fees.

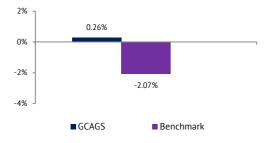
Disclaimer: GTC Management Company is a member of ASISA. Collective Investment Schemes in Securities are generally medium to long term investments. The value of participatory interests may go down as well as up. Past performance is not necessarily an indication of future performance. CIS are traded at ruling prices and can engage in borrowing and scrip lending. Different classes of units apply to these portfolios and are subject to different fees and charges. A schedule of fees and charges and maximum commissions is available on regulate from the Company. Commission and incentives may be paid and if so, would be included in the overall costs. Forward pricing is used. The manager may borrow up to 10% of the market value of the portfolios to bridge insufficient liquidity. Performance numbers calculated on a NAV to NAV basis and do not take initial fees into account. Income is re-invested on the re-investment date. Actual investment performance will differ based on the initial fees applicable, the actual investment date and the date of reinvestment of income. Dealing prices are calculated on a net asset value and auditor's fees, bank charges and trustee fees are levied against the portfolios. An Authorised Financial Services Provider. FSP731

Global Conservative Absolute Growth Fund

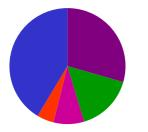
30 June 2015

Description Consult • partner • manage

6 month performances (%)



Strategy allocation as at 30 June 2015



- International Equity 29.45
- International Fixed Income 15.91
- International Property 8.54
- International Commodities 4.70
- International Cash 41.40

Top 10 holdings (%)

As at 30 June 2015	
GOLD BULLION SECURITIES	
JAPAN 5YR 0.2% 200917	
STABAN 8.012% 270716 PERP	
IMPCBUS 1.00% 210218	
FRSFRN16 4.375% 090616	
INVESTEC 9.625% 170222	
TIME WARNER CABLE	
MYRDH 6.375% 280717	
CROMWELL PROPERTY GROUP	
DEUTSCHE ANNINGTON IMMOBILIE	

Portfolio comment

Global markets ended the quarter on a negative note with the MSCI World posting a 0.3% loss. This did, however, mask rather volatile swings particularly at the end of the quarter, with Greece's potential exit from the European Union dominating headlines. Greece became the first developed nation to default on a debt payment as agreement could not be reached between Greek leaders and the Troika. Both Japan and the UK posted 3.0% gains with Europe returning 0.7% and the US a rather muted at 0.3% gain

Global bonds fell 2.9% as renewed speculation on potential US rate hikes and the risk of the Greek contagion spreading to peripheral similarly indebted nations was feared. This marks the 4th consecutive quarter of decline for the Citigroup World Global Bond Index.

Commodity markets were up over the quarter, driven by higher agricultural prices amid reports of smaller stockpiles, capping three consecutive quarters of losses.

The fund remains conservatively managed with the anticipation of continued volatility amid expectations for continued accommodative central bank policies and uncertainty around US rates being hiked and a stronger dollar.

Disclaimer: GTC Management Company is a member of ASISA. Collective Investment Schemes in Securities are generally medium to long term investments. The value of participatory interests may go down as well as up. Past performance is not necessarily an indication of future performance. COIS are traded at ruling prices and can engage in borrowing and scrip lending. Different classes of units apply to these portfolios and are subject to different fees and charges. A schedule of fees and charges and maximum commissions is available on request from the Company. Commission and incentives may be paid and if so, would be included in the overall costs. Forward pricing is used. The manager may borrow up to 10% of the market value of the portfolio to bridge insufficient liquidity. Performance numbers calculated on a NAV to NAV basis and do not take initial fees into account. Income is re-investment date. Actual investment performance will differ based on the initial fees applicable, the actual investment date and the date of reinvestment of income. Dealing prices are calculated on a net asset value and auditor's fees, bank charges and trustee fees are levied against the portfolios. An Authorised Financial Services Provider. FSP731